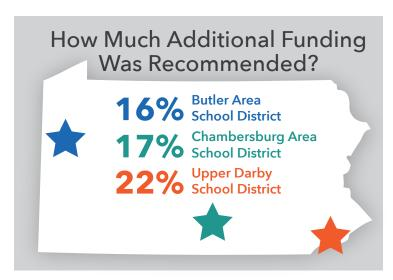


RESEARCH Investing So for ACTION | Schools Work

Recognizing the need for new estimates on how much school funding is needed in Pennsylvania school districts, Research for Action commissioned an independent project based on the research of national school funding experts, Picus Odden & Associates.

Three Pennsylvania school districts and their respective communities participated in the Investing So Schools Work Study. Below are the overall estimates of the funding these school districts need to provide an adequate education to their students.

Picus Odden concluded that "If such funds were provided and used as [the model] indicates, the state could reasonably expect significant overall *improvements* in student achievement and reductions in the achievement gaps linked to student demographics."



How Were Funding Estimates Determined? Elements of the Picus Odden & Associates Evidence-Based Model



CORE

- K-3rd grades: 15 to 1 4th-12th grades: 25 to 1
- SPECIALISTS
- K-8 1 for every 5 core teachers
- 9-12 1 for every 3 core teachers

EXTENDED SUPPORT

- Summer School
- ESL
- Extended Day
- Tutors and Pupil Support

SPECIALIZED EDUCATION

Gifted

- Special Education
- Career & Technical Education

PROFESSIONAL DEVELOPMENT

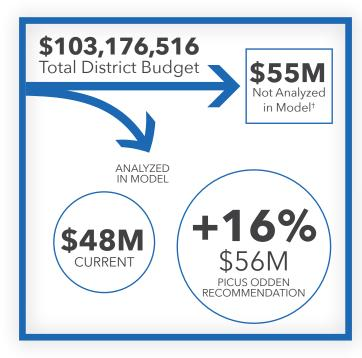
- 10 extra days of PD
- Trainers
- Instructional Coaches

ADDITIONAL RESOURCES

- Pupil Support
 - Staff Compensation
- Instructional Materials • District Admin, M&O
- Technology
- Site Admin
- Additional school districts interested in participating in the study should contact Research for Action at research@researchforaction.org To review the full report, visit https://www.researchforaction.org/publications/investing-so-schools-work/



Investing So Schools Work





DISTRICT FAST FACTS

1% English Language Learners

17% Special Education

39% Economically At-Risk

KEY TAKEAWAYS:

- The Picus Odden Model recommends an additional 16% school district funding, or \$1,225 more per pupil.
- Community members
 present at a public meeting largely agreed that more resources were needed, although most felt even more were needed than recommended by the study.[‡]

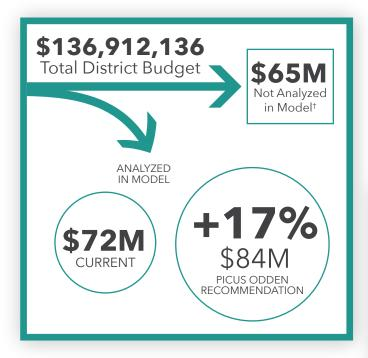
To see the full report, visit https://www.researchforaction.org/publications/investing-so-schools-work/

[†] Resources not analyzed in the Picus Odden Model include preschool, high-cost special education, the central office, student activities, transportation, food services, and capital construction costs. Student count limited to students included in the model.

^{‡ 65} people participated in a polling exercise at a community meeting held at Butler Area IHS including parents, teachers, principals/school administrators, board members, and other community members.



Investing So Schools Work



DISTRICT FAST FACTS

7% English Language Learners

12% Special Education

54% Economically At-Risk



KEY TAKEAWAYS:

- The Picus Odden Model recommends an additional
 17% school district funding, or \$1,343 more per pupil.
- Community members
 present at a public meeting largely agreed that more
 resources were needed,
 although most felt even
 more were needed than
 recommended by the
 study.[‡]

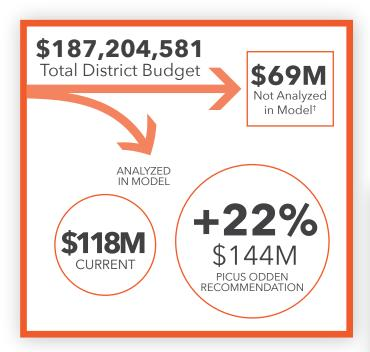
To see the full report, visit https://www.researchforaction.org/publications/investing-so-schools-work/

[†] Resources not analyzed in the Picus Odden Model include preschool, high-cost special education, the central office, student activities, transportation, food services, and capital construction costs. Student count limited to students included in the model.

^{‡ 57} people participated in a polling exercise at a community meeting held at Chambersburg Area MS South including parents, teachers, principals/school administrators, board members, and other community members.



Investing So Schools Work





· The Picus Odden Model

recommends an additional 22% school district funding, or **\$2,126 more per pupil**.

KEY TAKEAWAYS:

Community members present at a public meeting largely agreed that more resources were needed, although most felt even more were needed than recommended by the study.‡

DISTRICT **FAST FACTS**





Economically 67%

To see the full report, visit https://www.researchforaction.org/publications/investing-so-schools-work/

[†] Resources not analyzed in the Picus Odden Model include preschool, high-cost special education, the central office, student activities, transportation, food services, and capital construction costs. Student count limited to students included in the model.

^{‡ 44} people participated in a polling exercise at a community meeting held at Upper Darby HS including parents, teachers, principals/school administrators, board members, students, and other community members.